





#### Head Office Youth of India Foundation

Hotel Lemon Tree Building, 1st Floor, Sevoke Road, Siliguri, West Bengal - 734008

+91 78660 03362 youthofindia.org.in info@youthofindia.org.in





#### **Registered Office** Youth of India Foundation


R-35, B/2 1st Floor, Pul Pehladpur, New Delhi-110044 +91 78660 03362 youthofindia.org.in info@youthofindia.org.in













#### Dear Stakeholders,

As we reflect on the past quarter, I am filled with pride and gratitude for the impactful initiatives undertaken by the Youth of India Foundation. Our commitment to fostering sustainable growth and empowering our communities continues to drive our mission forward.

This quarter, we organized several significant events that resonate deeply with our vision for Green Technology, Sustainable future & Rural Development. One of our major project Solar Blazer Project in Jangaon which was also undertaken last financial year, we successfully implemented the phase 2 of the project this quarter covering more and more area under solar energy. In our efforts to promote renewable energy, fostering a culture of physical activity and teamwork among our youth and a better infrastructure to study in, we under the **Rural Development on** Champawat, Uttarakhand Project installed solar street lights in underserved areas of Uttarakhand, enhancing safety and accessibility while reducing our carbon footprint, distributed sports kits and furniture to local government schools in Champawat Uttarakhand.

As we move forward, our vision remains clear: to build a sustainable future that prioritizes environmental stewardship, community empowerment, and social equality. Together, we can create lasting change and inspire future generations to take action for a better world.

Thank you for your continued support and commitment to our cause.

Love & Hugs, Sailesh Singhal

# ð nance •) 0



#### **Financial Overview:**

The total receipts for the quarter amounted to ₹18,84,861. The receipts were sourced from various streams, including CSR donations, interest income and general fundraising, which underscores the Foundation's ability to attract diversified financial support.

On the expenditure front, the Foundation's total application of funds was ₹4,05,47,049.86. The Rural Development in Champawat, Uttarakhand and The Solar Blazer Project in Jangaon were the major projects undertaken by the Foundation. The expenditure was made from the CSR funds received in the second quarter.

#### **Key Initiatives :**

During this quarter, the Youth of India Foundation undertook several key initiatives aimed at Green Technology, Sustainable future & Rural Development. One of the significant activities was the Solar Blazer Project in Jangaon. Additionally, the Rural Development on Champawat, Uttarakhand Project was conducted under which Solar Street Lights are fixed around the region to promote renewable energy and enhance public safety, Sports Kit are distributed and also furniture was donated in government schools. This project covering the aspects of Sustainable future, society upliftment, promotion of sports and better educational facilities is an example of holistic development under one project.

The Foundation also donated for the Project Nanihal to the Yogkshem Alliance Foundation, various other general donations cover cement bags donated for construction of house.furniture donated and various scholarships.

#### **Financial Position and Recommendations:**

The Youth of India Foundation maintains a stable financial position, with prudent use of reserves supporting key projects. The trust's ability to attract diversified income streams and its commitment to using funds effectively are commendable. Moving forward, the Foundation will continue to enhance financial reporting transparency, ensuring detailed documentation of fund allocations and impacts. Regular reviews of reserve levels are recommended to maintain sufficient readiness for future needs and opportunities. Additionally, exploring new revenue opportunities will help diversify and stabilize our Foundation's income base. Finally, ongoing efforts to optimize expenditure without compromising the quality or reach of initiatives will further strengthen our Foundation's financial health and mission alignment.

## **CA Muskan Agarwal** Youth of India Foundation

## Balance Sheet as on 31<sup>st</sup> December, 2024

Liabilities	Amount (Rs.)	Amount (Rs.)	Assets	Amount (Rs.)	Amount (Rs.)
Corpus & General Fund			Fixed Assets Annexure-2		198,108.15
Opening Balance	48,210,955.17				
Less: Deficit during the period	-38,662,188.86	9,548,766.31			
Closing Balance			Investments Annexure-12		3,693,058.00
Current Liabilities			Current Assets		
Other Current Liabilities Annexure-11		1,500,120.27	Cash & Cash Erquivalents		
			- Cash at Bank Annexure-13	631,560.43	
			- Cash Balance	49,585.00	681,145.43
			Other Current Assets Annexure-14		6,476,575.00
		11,048,886.58			11,048,886.58

#### Annexures to Balance Sheet

Annexure-11: Other Current Liabilities	
Particulars	Amount (Rs.)
Gautam Traders	947,570.27
Mithilesh	20,000.00

Biswajit Saha
Dhajen Chandra Roy
Mahi Nursery
Mukesh Singhal
Shiv Builder Center
Uneako Green Earth Pvt Ltd
Total
Annexure-13 : Cash at Bank
Particulars
HDFC - Yol Skill Center
HDFC - Delhi
SBI - Siliguri
Total
Annexure-14: Other Current Assets
Particulars
Nrapen Atul Sipani
Payal Saria (Mangal Event)
The Films And Theatre Society
Oil & Natural Gas Corporation
TDS Receivable
TDS Excess deducted
Accrued Interest on FD

Total

youthofindia.org.in

- 45,000.00
- 50,500.00

120,000.00

100,000.00

187,050.00

30,000.00

1,500,120.27

#### Amount (Rs.)

50,000.00

256.00

581,304.43

631,560.43

#### Amount. (Rs.)

15,000.00

5,244.00

10,300.00

5,961,698.00

477,536.00

290.00

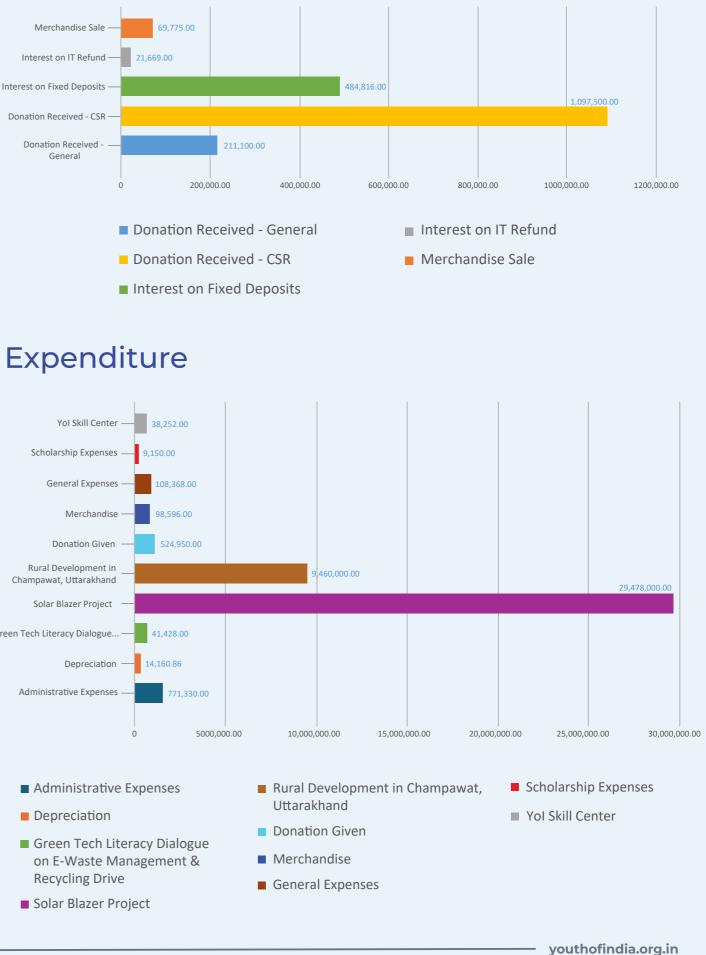
6,507.00

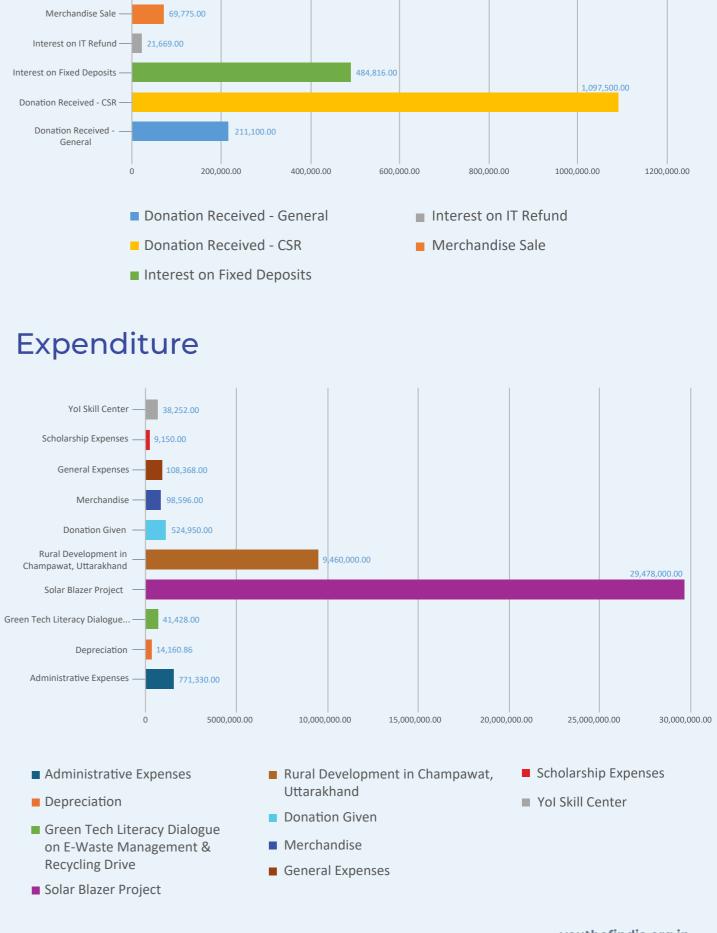
6,476,575.00

#### Income & Expenditure Account For the quarter ended 31<sup>st</sup> December, 2024

То	Expenditure	Amount	Ву	Income	Amount
То	Administrative Expenses	771,330.00	Ву	Donation Received - General	211,100.00
	Annexure-r		Ву	Donation Received - CSR	
То	Depreciation Annexure-2	14,160.86		- IDBI Bank	997,500.00
То	CSR Expenses			- Skyes & Ray Equities (India) Limited	100,000.00
	- Green Tech Literacy Dialogue on E-Waste	41,428.00	Ву	Interest on Fixed Deposits	484,816.00
	Management & Recycling Drive		Ву	Interest on IT Refund	21,669.00
	Annexure-3		Ву	Merchandise Sale	69,775.00
	- Solar Blazer Project Annexure-4	29,478,000.00	Ву	Mssc. Receipts	1.00
	-Rural Development in		Ву	Excess of Expenditure over Income	38,662,188.86
	Champawat, Uttarakhand <i>Annexure-5</i>	9,460,000.00			
То	Donation Given Annexure-6	524,950.00			
То	Event Expenses	96,888.00			
	- Plantation ( Food )	2,815.00			
То	Merchandise Annexure-7	98,596.00			
То	General Expenses Annexure-8	108,368.00			
То	Scholarship Expenses Annexure-9	9,150.00			
То	Yol Skill Center Annexure-10	38,252.00			
		40,547,049.86			40,547,049.86

#### Income





## Annexures to Income & Expenditure

Annexure-1: Administrative Expenses				
Particulars	Amount. (Rs.)			
Accounting Charges	12,000.00			
Gmail Expenses	5,700.00			
Jio Recharge	717.00			
Rent	87,000.00			
Salary Expenses	665,913.00			
Total	771,330.00			

**Annexure-3:** Green Tech Literacy Dialogue on E-Waste Management

Particulars	Amount (Rs.)
Fooding	8,595.00
Stay	3,083.00
Traveling	29,750.00
Total	41,428.00

**Annexure-4:** Solar Blazer Project

Particulars	Amount (Rs.)
Consultancy Charges	3,965,000.00
Project Development Expenses	25,500,000.00
Travelling	13,000.00
Total	29,478,000.00

#### Annexure-5: Rural Development in Champawat, Uttarakhand

#### Particulars

Furniture donated to Govt. School

Solar Street Lights

Sports Kit Distribution

Total

**Annexure-6:** Donation Given

#### Particulars

**Ganesh Puja Donation** 

Cement Bags Donated for Construction of Hou

Furniture Donation

Yogkshem Alliance Foundation - Project Nanih

Total

**Annexure-7:** Merchandise

#### Particulars

	Total
Merchandise	
Travelling	
Printing & Designing	
Stay	
Postage & Courier	

#### Amount (Rs.)

96,	0	0	0	.0	0
-----	---	---	---	----	---

8,764,000.00

600,000.00

9,460,000.00

	Amount (Rs.)
	8,000.00
ISE	11,700.00
	7,500.00
nal	497,750.00
	524,950.00

Amount (Rs.)
1,180.00
2,016.00
3,600.00
14,800.00
77,000.00
98,596.00

Annexure-8: General Expenses				
Particulars	Amount (Rs.)			
Food Expenses	5,632.00			
Digital Subscription: Instagram	2,037.00			
Miscellaneous Expenses	11,851.00			
Petrol	18,070.00			
Postage & Courier Expenses	440.00			
Printing & Designing Expenses	8,200.00			
Travelling Expenses	11,238.00			
Professional Charges	50,900.00			
Total	108,368.00			

Annexure-9: Sudarshan Scholarship Expenses

Particulars	Amount (Rs.)
Anita Rani	6,000.00
Sattvika Academy	3,150.00
Total	9,150.00

Annexure-10: Yol Skill Center, New Chumta Tea Estate

Particulars	Amount (Rs.)
White Board	3,200.00
General Expenses	3,621.00
Football Tournament	930.00
Food	5,000.00
Sweeper	700.00
Teacher's Salary	23,791.00
Travelling	1,010.00
Total	38,252.00

Annexure-2: Fixed Assets For the quarter ended 31<sup>st</sup> December,

For	For the quarter ended 31 <sup>st</sup> December, 2024	sd 31 <sup>s</sup>	t December	, 2024				
sı NO.	Particulars	Rate	Opening Balance as on 01.10.2024	Additions ( More than 180 days)	Additions ( Less than 180 days)	Sale/Disposal	Depreciation	Closing Balance as on 31.12.2024
	<b>Computer &amp; Accessories</b>							
-	Hard Disk	40%	2,905.63				290.56	2,615.07
7	Keyboard	40%	1,616.76				161.68	1,455.08
М	Laptop	40%	14,256.00				1,425.60	12,830.40
4	Mouse	40%	428.33				42.83	385.50
IJ	HDMI Cable	40%	2,979.50				297.95	2,681.55
9	Gimble 3 Axis	40%	5,825.52				582.55	5,242.97
7	Speaker	40%	3,044.95				304.50	2,740.46
Ø	Television Set	40%	26,561.52				2,656.15	23,905.37
6	Webcam	40%	1,629.72				162.97	1,466.75
10	Biometric	40%	6,057.13				807.62	5,249.52
F	Camera	40%	21,658.00				2,887.73	18,770.27
12	SSD	40%			7,499.00		499.93	6,999.07
13	Drone	40%			1,650.00		110.00	1,540.00
			86,963.07		9,149.00		10,230.08	85,881.99

youthofindia.org.in

	Furniture & Fixtures					
14	Clay Jali	10%	12,470.00		415.67	12,054.33
15	Glow Sign Board	<b>10</b> %	101,668.20		3,388.94	98,279.26
			114,138.20		3,804.61	110,333.59
	Intangible Assets					
16	Trade Mark	25%	2,018.74		126.17	1,892.57
			2,018.74		126.17	1,892.57
	Total		203,120.01	9,149.00	14,160.86	198,108.15

# Anexxure - 12: Fixed Deposits For the quarter ended 31<sup>st</sup> December, 2024

sı NO.	Particulars	Opening Balance as on 01.10.2024	Additions	Withdrawal	Interest	TDS	Closing Balance as on 31.12.2024
-	FD - 43361547827	00.000,06		90,000.00		1	1
7	F.D - 43238700162	31,983,590.43		32,468,406.43	484,816.00	T	I
М	FD - 43188989011	347,925.00				I	347,925.00
4	FD - 43655951021	1	470,000.00			I	470,000.00
Ŋ	FD - 43570056419	1	10,000.00	10,000.00		I	ı
9	FD: 42748142444	432,686.00				1	432,686.00
2	FD - 43596918646		21,790,000.00	19,446,456.00			2,343,544.00
Ø	FD: 43123289797	98,903.00					98,903.00
	Total	32,953,104.43	22,270,000.00	52,014,862.43	484,816.00		3,693,058.00